

HSE Visa and Registration Centre

<u>ivisa.hse.ru</u>

Visa and Registration Support for HSE students in Russia





★ helpful resources

HSE Visa and Registration Centre

Agenda:

• Main documents of a foreign student in

Russia

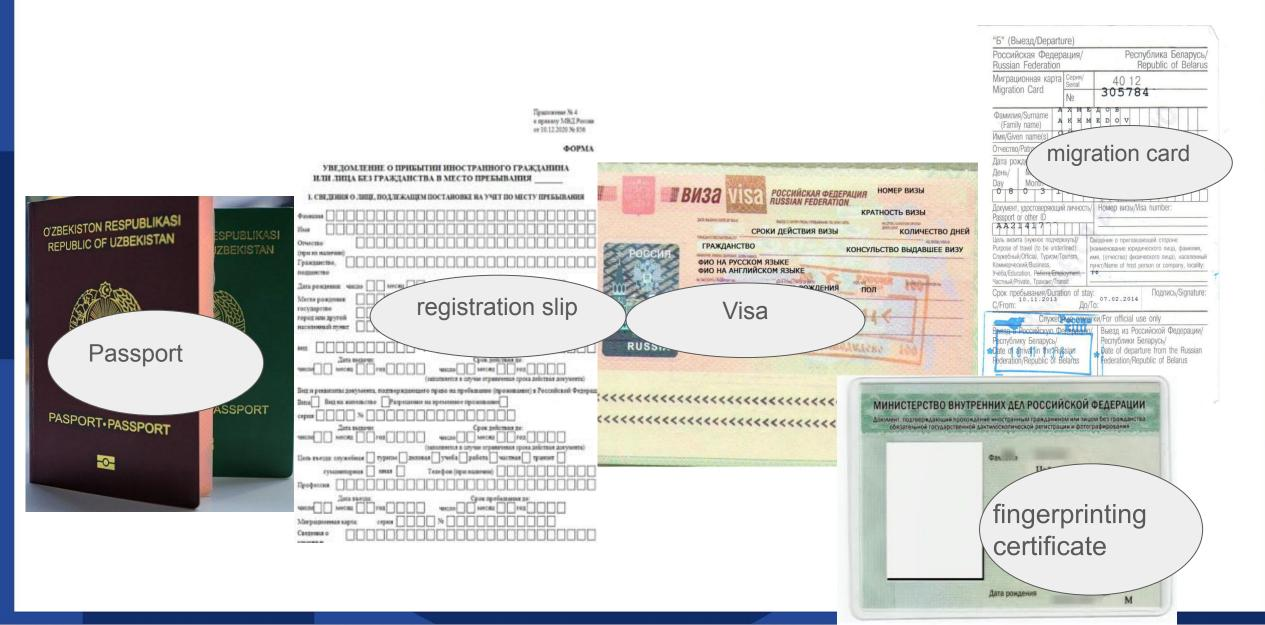
- Getting registered in Russia
- Passing medical check-up and fingerprinting
- Extending your stay in Russia
- Traveling in Russia and abroad and corresponding migration rules
- Losing your migration documents

- Useful resources ivisa.hse.ru and HSE App X
- **Revision**, useful contacts, quiz
- Q&A

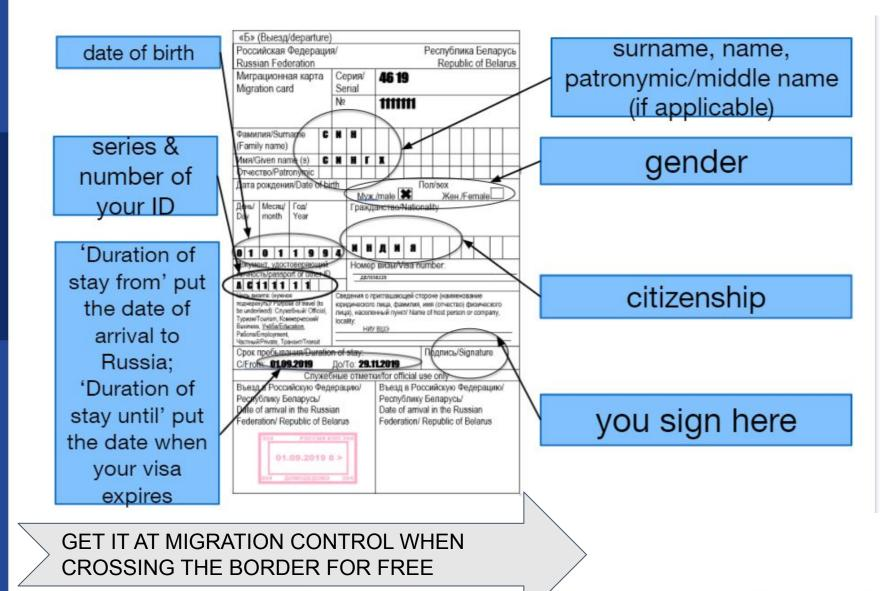
Do you recognise these documents?Can you name them?



Answers



Let's check your migration card



If you cross the border through Belarus, make sure to specifically ask for this document as it's not issued for Belarus citizens

Check the spelling of your name and its translation, you will need to use the ID you show at the border during all other procedures in Russia. All data must fully correspond!


Migration card - the back side

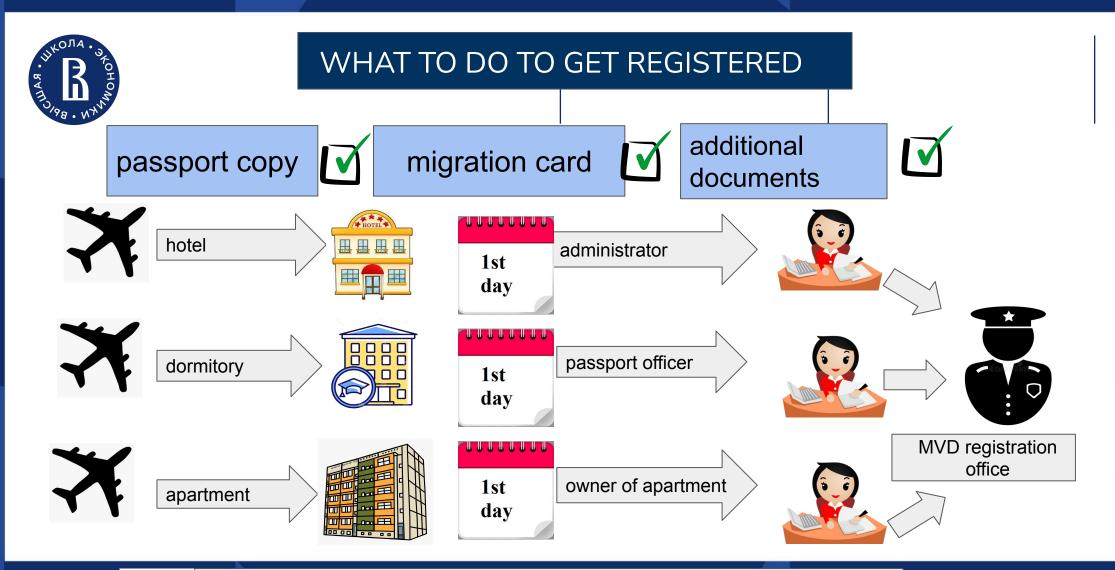
EDUCATION

Цель визита: (нужное подчеркнуть)/ Purpose of travel (to be underlined): С/лужебный/ Official, Туризм/Tourism, Коммерческий/ Business, <u>Учёба/Education</u>, Работа/Employment, Частный/Private, Транзит/Transit

Education

must be underlined as your purpose of entry

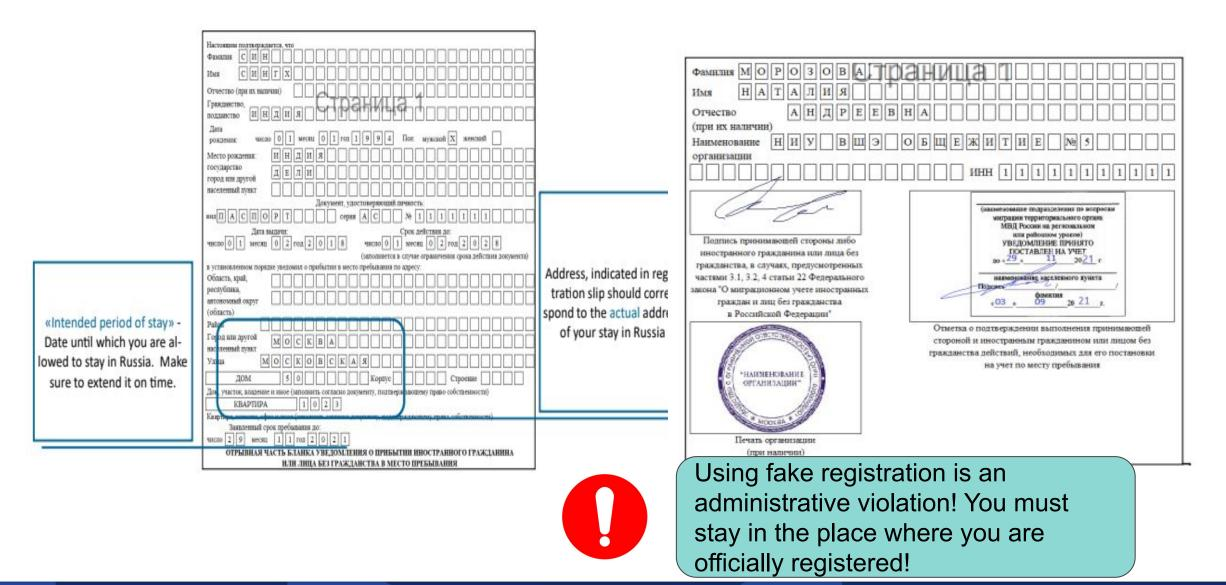






Do not fail to get registered within the first days after arrival, otherwise you will be subject to a state penalty and deportation!

Registration slip



OBLIGATORY PROCEDURES - WHO SHOULD PASS THEM AND WHEN?

Federal Law of 1st of July 2021 No 274:

ФЕДЕРАЛЬНЫЙ ЗАКОН Federal Law of 1st of July 2021 NO 217. All foreign citizens who arrived in Russia after 29.12.202, and intending to stay here over 90 days ^{«O правовом положений в Федеральный закон} All foreign citizens who arrived in Russia and 23.12.202, and mentions of the arrival date of the arrival date of the obligatory procedures within 90 days from the arrival date of the ar алоскопической регистрации в Российской Федерации»

РОССИЙСКАЯ ФЕДЕРАЦИЯ

All foreign citizens who arrived in Russia before 29.12.2021, nd intending to stay here over 90 days continuously, must undergo the obligatory procedures until 29.12.2022

- **Medical Examination** 1.
- **Fingerprinting and photographing** 2.

Exempt from procedures:

- Citizens of the Republic of Belarus; \star
- Family members of international officials and employees of diplomatic and consular institutions \star in Russia:
- Foreign nationals with dual citizenship, one of which is Russian; \star
- \star Foreign nationals – holders of temporary or permanent Russian residence permits.



If you fail to undergo the obligatory procedures in time you are subject to cancellation of your visa and registration, deportation from Russia and rejection of further entry for 5 years!

Where and how to pass the obligatory procedures?

HSE offers assistance: for payment Undergo Medical examination, Fingerprinting and photographing at Sakharovo Migration Centre

Address: Voronovskoye settlement, Varshavskoye schosse, 64y km, vl1 bldg 47. By bus from Metro station Lesoparkovaya Book a place on the bus to Sakharovo here



Underage children pass

the Medical examination at <u>Children's polyclinic</u> <u>№38</u> (without parents' consent) Fingerpringing and photographing at MVD/Sakharovo with:

- parents accompanying them
- officially authorized representative with the notarized consent of parents
- alone with the written notarized consent of parents + copies of their documents and birth certificate

documents you will need:

- Passport + copy;
- Translation of your passport into Russian verified by the notary + its copy;
- Visa copy;
- Migration card + its copy;
- Registration slip + its copy:
- Money for the state fees



VISA EXTENSION


Apply in person bringing these documents:

- Passport and copy of all filled pages
- Migration card, registration and their copies
- Documents proving your student status (certificate of studies, enrollment order, study agreement copy/ scholarship document copy) order them at <u>https://studentcentre.hse.ru/</u>
- 1 photo (3x4)
- Receipt of state fee payment (order requisites at <u>visa-registration@hse.ru</u>)

Apply for visa extension in person as early as **90 days and as late as 45 days** prior to your current visa expiration date. Extend your registration in 3 days after getting a new visa.

You will require a fingerprinting certificate

to extend your registration, make sure to get it beforehand!



We accept students from 15:00 till 18:00 on weekdays at Student Service Center: Pokrovsky blvd 11 entrance 5





Obligatory procedures for international students

Obligatory procedures for international staff

Loss of documents

Regulatory framework

Staff Members

FAQ

We are part of the Department of Internationalisation

Contacts

Moscow, 11 Pokrovsky Boulevard, Building D, D005/D006 Phone: +7 (495) 772-95-90*27687

Email: <u>visa-</u> registration@hse.ru Loss of Documents

What to Do if You Have Lost Your Documents...

If you have lost your migration card \odot

If you have lost your registration slip $_{\bigodot}$

If you have lost your passport with a Russian visa

If you have lost your passport (visa-free entry)

You will need an assistance of a Russian speaking buddy - find one here

Step 1 : Contact the police, report the loss, get the corresponding certificate

Step 2 : Inform the passport officer of your dorm and <u>Visa</u> and <u>Registration Centre</u> on your loss

Step 3 : Receive a duplicate of the lost documents in MVD office at the address of your registration (in case you've lost your passport get a new one in the embassy of your country in Moscow)

Step 4 : Send a copy of the duplicate toVisa andRegistration Centreand to the passport officer of your

dorm



Useful resources

Save the website <u>ivisa.hse.ru</u> in your browser



 Download and install the HSE App X in <u>Google Store</u> or <u>AppStore</u>





Revision quiz

Your steps and deadlines:

- ✤ I come to Russia with valid documents, and obtained a ?
- ✤ I underline ? as my travel purpose
- ✤ I get registered at my place of living
 ? after arrival
- ✤ I pass a medical examination and get ten-printed within ?
- ✤ I go to extend my visa ? days fore its expiration
- ✤ If I travel, I should ... ?
- ✤ I find necessary information at ?

? days after arrival





Revision quiz answers:

Your steps and deadlines:

- ✤ I come to Russia with valid documents, and obtained a migration card on the border
- I underline "Education" as my travel purpose
- ✤ I get registered at my place of living on the next day after arrival
- ✤ I pass a medical examination and get ten-printed within 90 days after arrival
- ✤ I go to extend my visa 45 days fore its expiration

get registered in places where I stay, and re-registered on the next day after returning back

✤ I find necessary information at

If I travel, I should ...

*

ivisa.hse.ru



HSE Visa and Registration Office contacts

https://ivisa.hse.ru

Moscow, 11 Pokrovsky Boulevard, Building D, office D006 Phone: +7 (495) 772-95-90*27687 E-mail: <u>visa-registration@hse.ru</u> tel: +7 (495) 772-95-90 *27687

Office hours: Monday-Friday, 10am-7pm

Student Service Center: 15:00- 18:00 11 Pokrovsky Boulevard entrance 5

