
Visa and Registration Support for HSE exchange students in Russia

Main rules, deadlines, helpful resources



Agenda:

- Preparation: Russian visa; entry to
 Russia, getting listed on Gosuslugi;
 validity of documents, migration control
- Getting registered in Russia
- Providing fingerprints and biometric
 photograph within 90 days
- Extending visa and registration
- Traveling in Russia and getting re-registered
- Revision, useful contacts, quiz
- Q&A



Use our website for guidance:

https://ivisa.hse.ru/en/

How to get a Student Russian visa

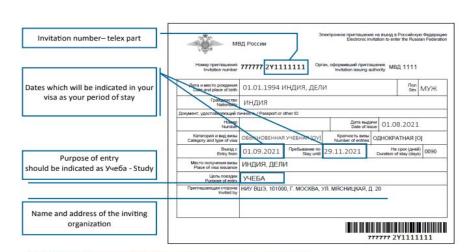
Step 1. Apply for a visa invitation through the coordinators of the SIMO International Exchange Office

Step 2. Obtain the invitation and apply for a visa at the Russian consulate in your country of residence

Step 3. Get your single-entry 3 months student visa, carefully check it

Step 4. Inform your coordinator on the date of entry to Russia

The invitation is issued during 45 days by the MIA of Russia, please apply in advance!





Make sure you are listed on the portal of Gosuslugi

- In 10 days before arrival to Russia inform SIMO manager on the date of entry and ask to enter you on the lists of federal service Gosuslugi
- We recommend to enter Russia by direct or transit flights from your country of citizenship or residence
- Ask the manager to check whether you are listed on the portal following this <u>instruction</u> before your flight
- Follow the guidelines on our <u>portal</u>



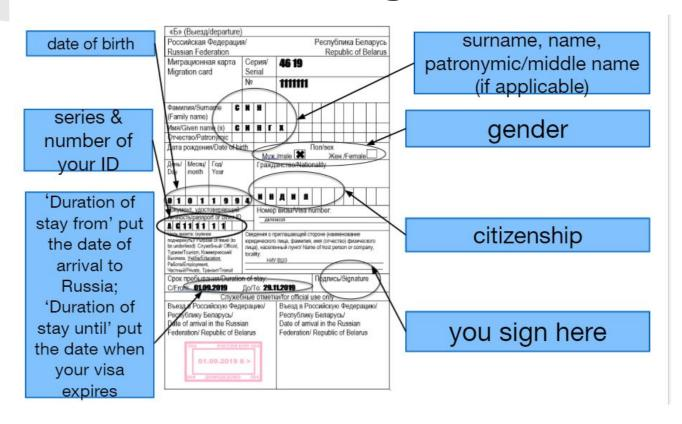
госуслуги



Информация о включении в список для пересечения границы

Обращаем ваше вниман Включение в список для пере невозможно (отсутствует виза	сечения границы не гарантирует пересечение границы если есть причины,	по которым это
1нформация о проверяемом	лице	
KADIR BURGULADZE		>
Іокумент, удостоверяющий л	ичность	

Let's check your migration card



Migration card - part 2

EDUCATION

Цель визита: (нужное подчеркнуть)/ Purpose of travel (to be underlined): Служебный/ Official, Туризм/Tourism, Коммерческий/ Business, Учёба/Education, Работа/Employment, Частный/Private, Транзит/Transit

Education must be underlined as your purpose of entry




Russian Federation	щи	R/					F					napyo Belaru	
Migration card S		100	epus/ 4 erial		46	19			122				
		No	No			1111111							
Фамилия/Surname Family name)	C	H	H				T	Τ	T	T	Г	П	
Mini/Given name (s)	C	H	H	r	X		\top	T	T	t	†	\Box	
Отчество/Patronymic										Т	Т		
Дата рождения/Date с	é bi	rth	Г		_		Πo	n/56	OK.				
				Ayx	/mal	e 🗶			Жан	UF	emale		
0 1 0 1 1 9 Документ, удостоверяю личность/passport or othe A C 11 11 1 1	_		- Contract	AND IN	pwine	ыVise	і стар	DHE 9	i Supire			DROFD	
ricgrepayrs) Purpose of travel			and her	cono	Sax of	mounty to	torne	of hos	t peri	ion o	roomp	any,	
be underlieed; Ciryaetinusi Otto Typess/Tourism, Kossepyecosil Business, Yelfis/Education Pationa/Employment,			ulty		BU9	-							
be underlined; Citysrefinuit Offic Typeral/Tourism, Kommepuessell Business, Velifia/Education		oci		Hat			Tr	logn	ись	Sig	natur	8	
be underlieed; Ciryaetinusi Otto Typess/Tourism, Kossepyecosil Business, Yelfis/Education Pationa/Employment,		oc	stan	Hatr			1	Годп	ись	Sig	natur	В	
be underlied! Cepantins at Oth Typesel Tourism, Kowerpersonel Businers, Yelfa Education, Pational Cryptograms, Nacresi Affricate, Transant Trans C/From: 0109,2019	е сине б	об До/	stay To: 2	H90/ 29.1	L20		el us	e on	ly	_			




ISSUED FOR FREE. ONLY GET REGISTERED AT YOUR ACTUAL PLACE OF STAY!

WHAT TO DO TO GET REGISTERED



PASSPORT





ADDITIONAL DOCUMENTS MAY BE REQUIRED





















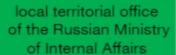
























Registration slip

		-
	Hactoremen mortespreamerics, vice Филосиля: С III H	
	Дита роказевая: часаю 0 1 месяя 0 1 гол 1 9 9 4 Вол: мужков М женхов В . Место роказевая: И Н Д И Я	
«Intended period of stay» -	Obacts, apat, peasydraus, arrowsoned copyr (obacts)	Address, indicated in regis- tration slip should corre- spond to the actual address of your stay in Russia
Date until which you are allowed to stay in Russia. Make sure to extend it on time.	1. Op 1. M D C K B A	
	Банру Заманный срок преблания до: число [2] [9] межн [1] [1 од [2] [0] [2] ОТРЫВНАЯ ЧАСТЬ БЛАНКА УВЕДОМЕНИЯ О ПРИБЫТИИ ИВОСТРАННОГО ГРАЖДАНИНА В.Н. ЛИК БЕТРУАХЕЛЬКСТВА В МЕСТО ПРЕБЫВАНИЯ	

Фамилия М О Р О З О В А Т Имя Н А Т А Л И Я О Огчество А Н Д Р Е Е В (при их наличин) Наименновние Н И У В Ш Э организации	ВНОПАТО О О О О О О О О О О О О О О О О О О
Подпись принимающей стороны либо иностранного граждавника или лица без гражданства, в случакс, предусмогренных частвам 3.1, 3.2, 4 статьи 22 Федерального закона О миграционном учете иностранных граждая и лиц без гражданства в Российской Федерации'	Опламеновация подраждения по воспровав интрации территериального органия МВД Роскои на реговодамом или райопилом урения УВЕДОМИВНИЕ ПРИНИТО ГОСТАВЛЕН НА УЧЕТ раз 20 а. 1. 1. 20 € 1 индивериалница выражденного учета праводниция выражденного праводниция выражденного праводниция выражденного праводниция выражденного праводниция выполня праводниция выражденного праводниция выражденного праводниция выражденного праводниция выполня праводниция пра
"HAMMEHORABER OF THINGS OF THE STATE OF THE	Отметка о подтверждения выполнения принимающей стороной и иностраневым гражданином или лицком без гражданства действай, необходимых, дах его постановыя на учет по месту пребывания

Get ten-printed within 90 days after arrival

According to new regulations, all foreign students planning to stay in Russia over 90 days should undergo the the medical examination and ten-printing procedure within 90 days after arrival at the local MIA (MBД) office.



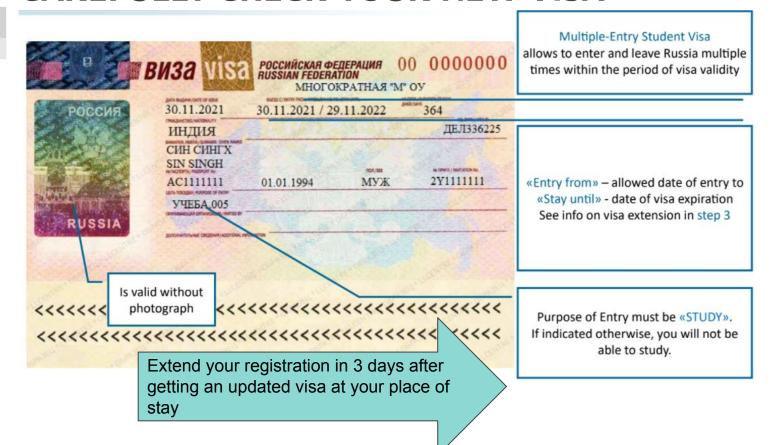
VISA EXTENSION - REQUIRED DOCUMENTS

- PASSPORT COPIES OF ALL FILLED PAGES
- REGISTRATION AND MIGRATION CARD COPIES
- □ 1 COLOR PHOTO
- PAYMENT OF THE STATE FEE RECEIPT (SEND A REQUEST BY <u>EMAIL</u> TO GET THE PAYMENT REQUISITES)
- □ ACADEMIC CERTIFICATE FROM YOUR STUDY OFFICE (ORIGINAL ONLY)
- CONTRACT OF STUDIES IN A COPY (REFERENCE LETTER FROM THE MINISTRY OF EDUCATION IF YOU STUDY UNDER A SCHOLARSHIP)



submit these in 45 days before visa expiration to <u>Visa and registration center</u>

CAREFULLY CHECK YOUR NEW VISA









Your steps and deadlines:

- Come to Russia with valid documents, obtain a migration card underline "Education" as your travel purpose
- Get registered at your place of living in 7 working days after arrival
- Pass a medical examination and get ten-printed in 90 days after arrival
- Extend your visa in 45 days before its expiration
- Extend your registration in 3 working days after getting a new visa
- If you travel, get registered at places of stay and re-registered within 2 days after you return
- Use ivisa.hse.ru for guidance

HSE Visa and Registration Office contacts

https://ivisa.hse.ru

Moscow, 11 Pokrovsky Boulevard, Building D, office D006

Phone: +7 (495) 772-95-90*27687

E-mail: visa-registration@hse.ru

Office hours: Monday-Friday, 10am-7pm

Please, take a short quiz

