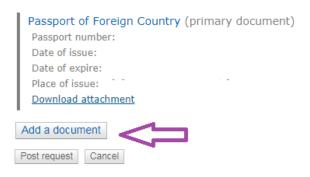
How to upload a health insurance policy to ASAV

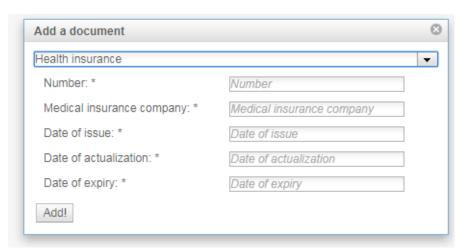
To upload a health insurance policy please follow the steps below:

- 1. Follow the link http://asav.hse.ru/foreignstud.html and go to the "Documents" section.
- 2. Click "Add a document" button:

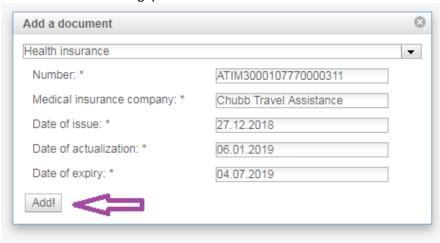
DOCUMENTS



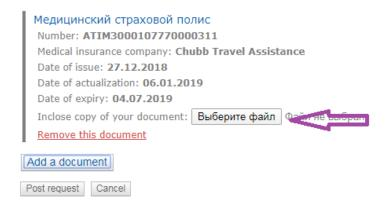
3. Choose "Health insurance" in the list:



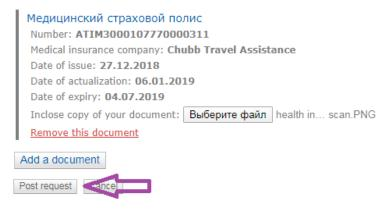
4. Fill in the data gaps and click "Add!" button:



5. When you have filled in the data gaps, click on «Выберите файл» and upload a scan copy of your health insurance policy:



6. After uploading the health insurance policy click "Post request" button:



7. If you follow the above-mentioned steps, you will see a new document added in the list of the uploaded documents:

