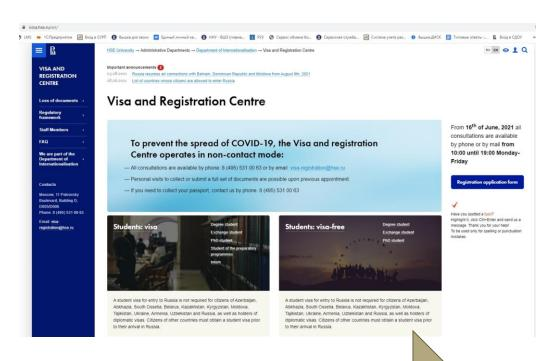


Visa and Registration Support for HSE Exchange Students in ____ Russia

Main rules, deadlines, helpful resources

Agenda:

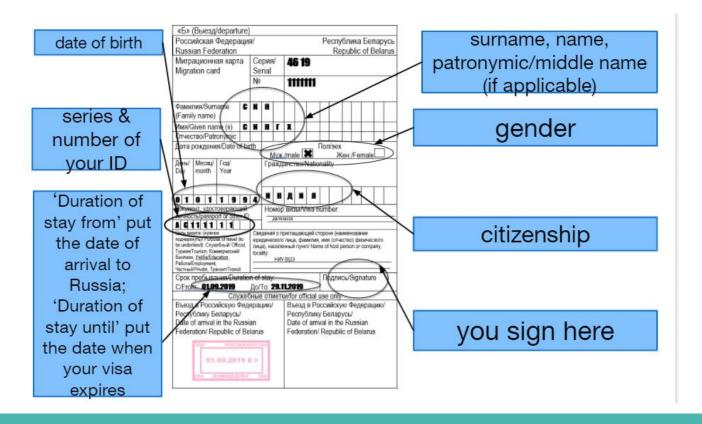
- Entry to Russia, validity of documents, migration control
- Getting registered in Russia
- Extending visa and registration
- Traveling in Russia and getting re-registered
- Revision, useful contacts, quiz
- Q&A



Use our website for guidance:

https://ivisa.hse.ru/en/

Let's check your migration card



Migration card - part 2


EDUCATION

Цель визита: (нужное подчеркнуть)/ Purpose of travel (to be underlined): Служебный/ Official, Туризм/Tourism, Коммерческий/ Business, Учёба/Education, Работа/Employment, Частный/Private, Транзит/Transit

Education

must be underlined as your purpose of entry








ISSUED FOR FREE. ONLY GET REGISTERED AT YOUR ACTUAL PLACE OF STAY!

WHAT TO DO TO GET REGISTERED



PASSPORT





ADDITIONAL DOCUMENTS MAY BE REQUIRED































local territorial office of the Russian Ministry of Internal Affairs














Registration Slip



Registration Slip



Registration Slip

Back side



Have you spotted a mistake in your registration slip?

Contact your dormitory passport officer for correction

	Dack side
Фамилия МОРОЗОВАЛИЯ НАТАЛИЯ ОТЧЕСТВО АНДРЕЕВ (при их наличии) Наименование НИУВШЭ	ОВНИЦЕНИТИЕ №5
Подпись принимающей стороны либо иностранного гражданина или лица без гражданства, в случаях, предусмотренных частями 3.1, 3.2, 4 статьи 22 Федерального закона 'О миграционном учете иностранных граждан и лиц без гражданства в Российской Федерации'	(маниевование годупадаления по вопроски минрадии территорнального органа МВД России на реговованом как рабованом уровном УВЕДОМПЕНИЕ ПРИНЯТЮ ПОСТАВЛЕЕ НА УЧЕТ до 29 д. 2021 г. навморомбия вод-левного вункта Тарурее.
ответе высование в обранизации (три напичии)	Отметка о подтверждении выполнения принимающей стороной и иностранным гражданином или лицом без гражданства действий, необходимых для его постановки на учет по месту пребывания

VISA EXTENSION - REQUIRED DOCUMENTS

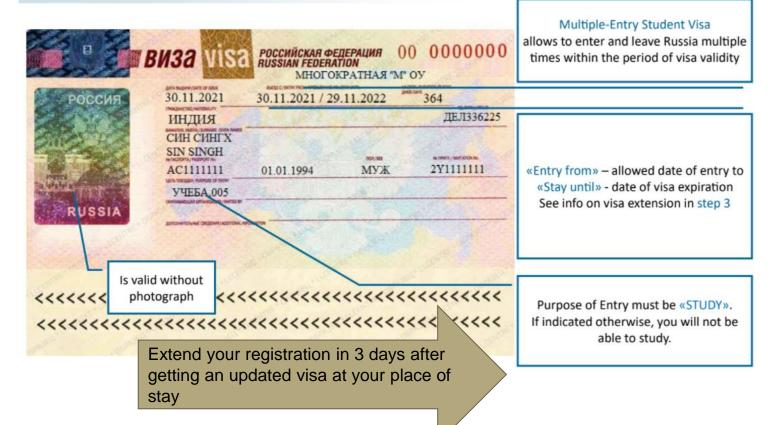
- □ PASSPORT COPIES OF ALL FILLED PAGES
- □ REGISTRATION AND MIGRATION CARD COPIES
- □ 1 COLOR PHOTO
- **PAYMENT** OF THE STATE FEE RECEIPT (SEND A REQUEST BY

EMAIL TO GET THE PAYMENT REQUISITES)



submit these in 45 days before visa expiration to <u>Visa and registration center</u>

CAREFULLY CHECK YOUR NEW VISA





Revision



Your steps and deadlines:

- Come to Russia with valid documents, obtain a migration card underline "Education" as your travel purpose
- Get registered at your place of living in 7 working days after arrival
- Extend your visa in 45 days before its expiration
- Extend your registration in 3 working days after getting a new visa
- If you travel, get registered at places of stay and re-registered within 2 days after you return
- Use ivisa.hse.ru for guidance

HSE Visa and Registration Office contacts

https://ivisa.hse.ru

Moscow, 11 Pokrovsky Boulevard, Building D, office D006

Phone: +7 (495) 531 00 63

E-mail: visa-registration@hse.ru

Office hours: Monday-Friday, 10am-7pm

Please, take a short quiz

