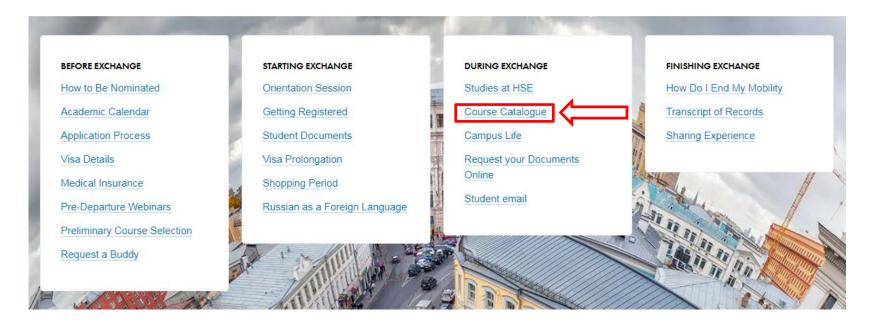


# Online Catalogue: Course search instructions

- 1) Go to <a href="https://istudents.hse.ru/en/">https://istudents.hse.ru/en/</a>.
- 2) Scroll down the page to the "Exchange & Visiting Students Support" section and click on 'Course Catalogue'.



## **Exchange & Visiting Students Support**



3) Click on the appropriate option.



# Course Catalogue

Studies at HSE

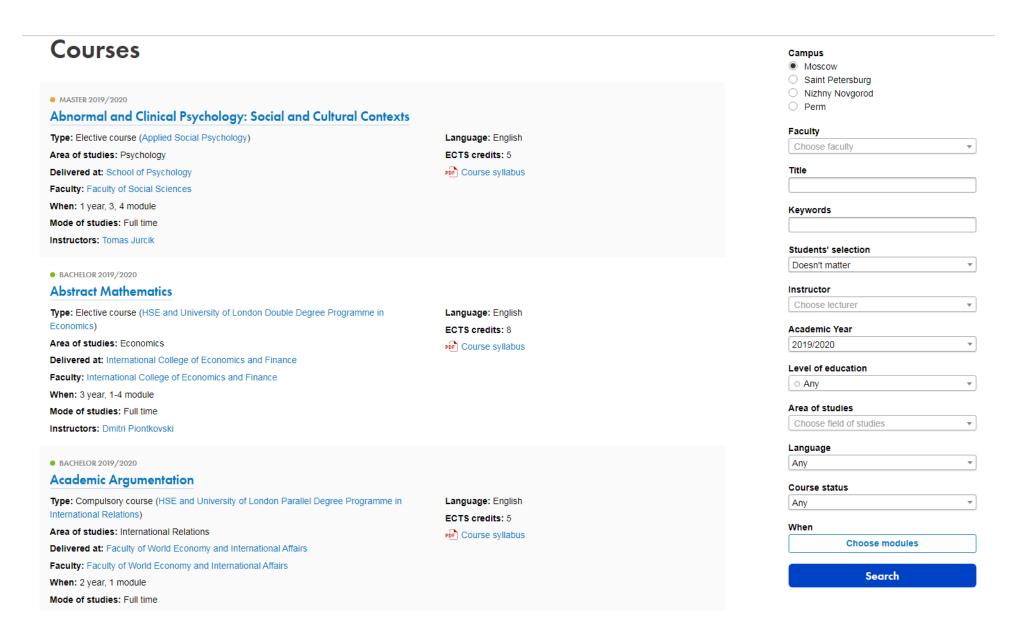
**Course Catalogue** 

Campus Life Request your Documents Online

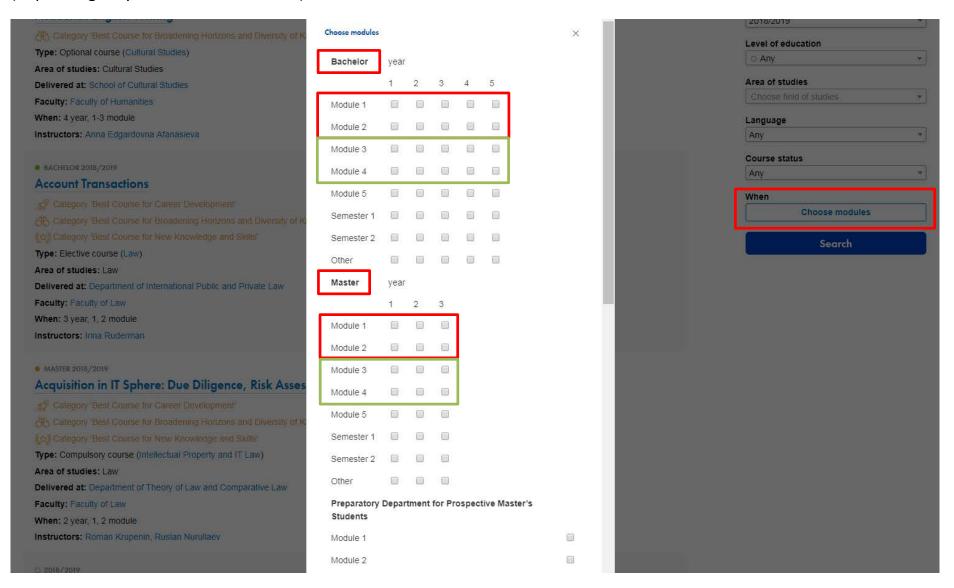




- 4) Choose Campus: Moscow; Students' selection: Doesn't matter; Academic Year 2019/2020.
- 5) Choose all the necessary options: the preferred Faculty, Level of education, Area of studies, Language in which the course is given.

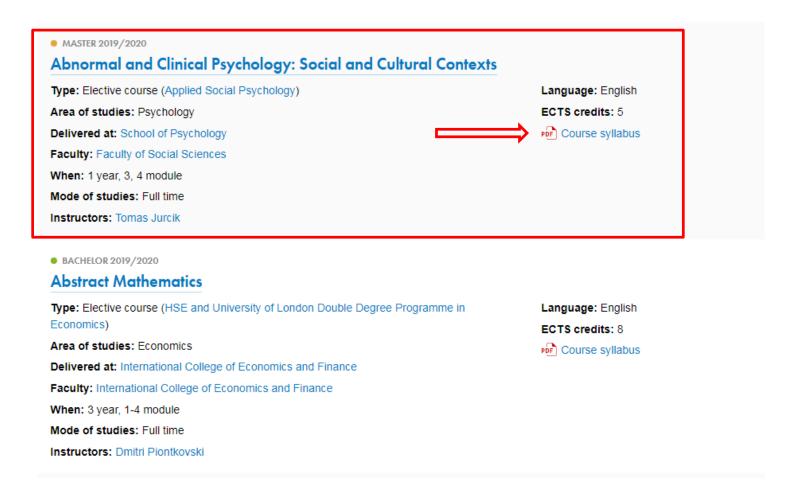


6) Choose modules 1 and 2 (the fall semester) or 3 and 4 (the spring semester) for Bachelor's and/or Master's degree (depending on your level of education).



- 7) Press the **Search** button.
- 8) Scroll down to see the proposed courses.
- 9) Choose the needed course from the list and download the Course syllabus (programme of the course) saved as a PDF file.

### Courses



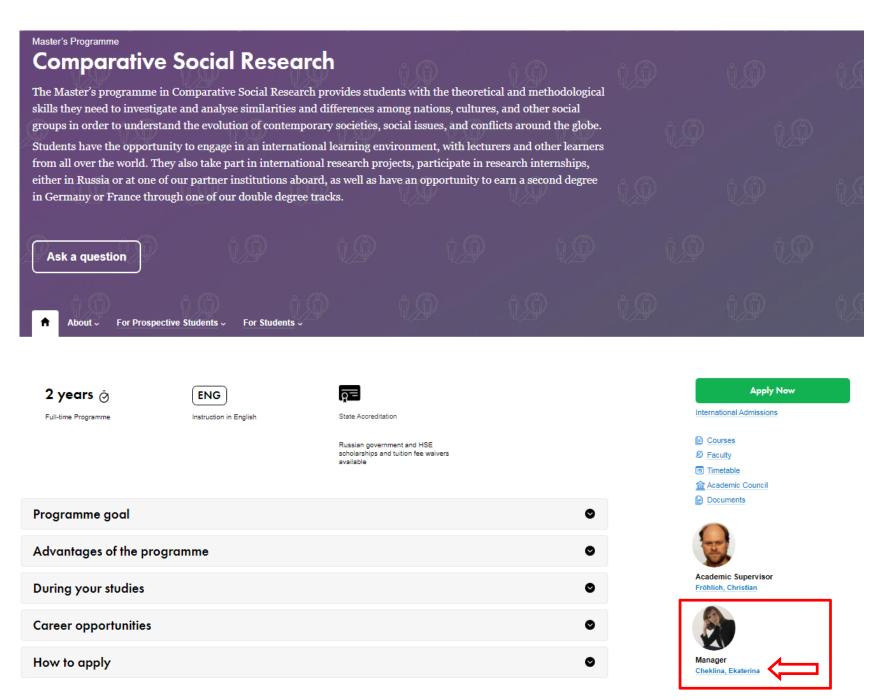
10) If there is no syllabus or any other information is missing in the course description, please contact the **Programme coordinator**.

#### To find the Programme coordinator you should:

- a) Find the name of the programme in the *Type* field (see an example below)
- b) Click on the name of the programme and you will be redirected to the webpage of the programme



c) Scroll down the page, find the name of the Programme coordinator and click on his/her name for contact details.



**d)** Write an email to the coordinator (kindly asking to provide you with the syllabus in English) and put <u>international.study@hse.ru</u> in a copy.

